

## **Newsletter of:**



Date: / /

Activity	Monday	Tuesday	Wednesday	Thursday	Friday
Morning meeting	Welcome greeting to the children, a new school year begins and for many the joy of beginning, for other children an adaptation process	Welcome greeting to the children, we remember that it is Tuesday, we give thanks for life, we perform dynamics and songs.	Welcome the children, make them feel at home, greet each child by name, shake hands and encourage them to share with the other children.	We start a great experience with the children on the return to Daycare, motivating them with a nice welcome song	Greeting the children, teaching them that Friday is the last day of the week, reminding them that it has been a week of sharing.
Activity to do	Small group exploration:daycare tour Representation games:Face painting and clowns and happy Block and construction:games of many towers	Manipulative math:sort colors Art and writing:Painting workshop Block and construction:building towers	Art and writing: Holes Representation games: yellow colored objects Water/sand/sensorial: funnels and sand	· ·	Coock:yummy bears Montessori:rainbow of colors Representation game:farewell crown
Music and movement	If you really want to applaud	round	yellow color song	welcome to day care	If you really want to applaud
Outdoor Games	colored balls	basketing balloons	recyclable pyramid	art with flowers	In nature

Notes: \_\_\_\_\_

## **Newsletter of:**



Date: / /

	Activity	Monday	Tuesday	Wednesday	Thursday	Friday	
	Cleaning		В				
	Story Time	The Color Yellow	Charlie and his first day at daycare	Pompi goes to daycare	A magical essence for back to school	Inseparable friends	
<b>&gt;</b>	Activity To do	plasticine and play with figures	,	Science and environment: Cardboard tubes Montessori: delicious lion Manipulative Mathematics: sequences	Art and writing: Molding the letter A Math:exploding numbers Library: I'm guessing	Sensory:rainbow roller Art and writing:Discovering the image and the word Blocks and construction:ecologic al ladybug	
	Snack Time	If you really want to applaud	round	yellow color song	welcome to day care	If you really want to applaud	000
-	Farewell	Bye Bye	farewell round	My name is	My emotions	Everything in its place	



### Weekly materials

- Templates
- sugar
- painting
- brushes
- Plastic containers
- cigarettes
- scissors
- Wooden stick
- funnels
- jars or bottles
- recycled small boxes
- balĺs
- Cardboard tubes
- hair ties
- Brush
- plates
- tangerines
- apron
- Pancakes
- blueberries
- strawberries
- chocolate
- colored pom poms
- smooth wooden long board
- colored plasticine
- long balloons
- round balloons
- markers
- airtight bag
- bowl
- Water
- pita or rope
- yellow tissue paper
- White cardboard
- White color

- watercolor painting
- Brush
- flowers
- paperboard
- Scotch tape
- colorful balloons
- black cardboard
- glue
- clay
- crayons
- plastic containers
- roller toys
- brown paper
- plastic bubble
- dyes
- white marker
- dropper
- kitchen paper
- soda caps
- red and black paint
- pencil
- plastic eyes
- paints for face painting
- clown changing rooms
- assembly toys
- laity
- sand and water kit
- plastic shovels
- bananas
- nutella
- halved bread
- plastic spoons





Welcome to the month of September, we start a new school year, we reopen the doors of daycare to welcome new children who will fill us with happiness.

Everything is already very nice, we are going to play, to be builders with new experiences and singing songs.

We are all welcome so let's get down to business.

We take our magic wand and begin to write and suggest activities for all of you, with the most sincere inspirations that each day will be a meaningful experience.

This month comes with a new structure to make each day more fun. The topics will be distributed as follows:

Level 1: Return to daycare
Level 2: Manners and norms

Level 3: Building Social Skills

Level 4: Daycare and providers

Weekly calendar


**Evaluation process** 

Frames / domains

## **Back to daycare**

The beginning of the school year begins in September, a month where we welcome children to share with them for a whole year, live significant experiences and focus them on teaching and learning processes with innovative and creative strategies and activities.

## Weekly Song



## Weekly goal

Develop the adaptation process with the children, using didactic strategies through play and recreation, creating an environment where bonds of trust and integration are generated during the first weeks.

















## Monday



Morning meeting



Morning small group



Exploracion De grupos Pequeños



Juegos de representacion



Bloques y construcción



Story time



Lunch



Outdoor play



Music and movement



Small group



Sensorial



Agua y arena



Snack time



Farewell





















Story time





Snack time



## Morning meeting



## Description

To receive and welcome the children and their families, while we wait for all the children to integra<u>te.</u>

### Materials

Welcome greeting to the children, we remember that it is Tuesday, we give thanks for life, we perform dynamics and songs, motivate them to share toys and foster relationships with other children to make their return to daycare enjoyable.

#### **Process**

¶ During this time of the day, it is suggested that activities be made available to the children when they arrive and while breakfast begins.



Carros de juguete



Juguetes del Daycare



Juegos de dados









Reunión matutino

Grupo pequeño







Story time





Snack time







## Daycare tour



### Description

With the development of this activity we are going to promote in children the security of adapting to new environments and spaces, the place where they are going to share experiences and learning.

### Materials

- Daycare spaces
- \*Toys and materials







- Invite the children to take a tour of each of the daycare areas
- 2 Motivate them to observe each of the toys and the materials that are found there, favoring their interaction and free games.
- ? Form groups by age and encourage free play











Objetivos

- Shows delight in something new to which he joins and participates
- Imitates new actions according to the space where it is









































Story time



Snack time



## Face painting and clowns and happy



## Description

With fun activities we promote the adaptation process in children, with this activity we are going to play with them and interact to get to know each other little by little

### Materials

- Daycare spaces
- Paints for face painting
- Brushes
- Audio and video player
- Wigs and clown costumes for suppliers





Juegos de representacion





- Invite the children to have fun painting the faces
- 2 Take the children one by one and draw figures on their faces
- Play the song and dance and play along with them the back to school song







## Objetivos









Respect game rules.

Communicates and shows warmth and affection.











Song





Reunión



upo pequeño Música y matutino movimier







Story time



Snack time



Despedid:





# Games of many towers



### Description

Block and Lego games are ideal for keeping children focused and working on their imagination and creativity with their creations. With this activity we allow them to build freely and develop cooperation skills with their peers.

### Materials

- Spaces to assemble and build in thedaycare
- \*Legos and building blocks
- Assembling toys



Montessori



Juegos de representacior



Bloques y construcción

- Invite children to assemble freely using building block
- 2 Provide Legos and encourage free play, innovation and creativity













Objetivos

- Participate in games and activities with other children
- Participates collectively in the construction of activities, respecting ideas and ways of thinking of other children





























movimiento



Story time





Snack time





## If you really want to applaud



## Song













## Description

Invite the children to dance and follow the rhythm of the song, through dancing our body develops coordination.

### Materials

- Ample space in the daycare
- Audio and video player.

#### **Process**

- Arrange the children in a large space.
- 2 Place the suggested video, accompany the children in the dance



#### Objetivos

- Learn about the characteristics of objects, their properties and uses through the senses and active exploration
- Recognize some technological artifacts.















Story time





Snack time



## Colored balls



## Description

Games are the essence of learning in early childhood, with this activity we are going to have fun on this first day of school with the little ones, get to know each other and interact

### Materials

- Spaces in the daycare
- colored balls
- Recycled cardboard rolls
- Medium ball

- ¶ Place the cardboard tubes in a space and place balls on each tube.
- 2 Invite the children to throw the ball and try to knock it down













- Participate in games and activities with other children
- He plays with his daycare colleagues in open spaces, showing them that he cares and cares about them.
- Respect game rules.













Música v







Story time

**Description** 

Lunchtime with the

good nutrition and eating habits are

promoted.

children is a space where

-----





## ¡Lunch time!



Hand washing song











Hygiene time is very important for children. With the development of this activity we will be motivating the children to wash their hands and go to the table well cleaned.



Ample space for lunch and food.

- 1 Organize the children for lunchtime, remember the rules and habits to keep in mind.
- 2 Remind children of the importance of good nutrition.
- 3 Share with the children and help make meal times fun and entertaining



















Story time





Snack time

## The color yellow

Nap time in children allows them to be calmer and helps them better assimilate what they learned during the day. It is a relaxation space for children, it helps reduce hyperactivity, anxiety and the desire to continue playing.





## Reading









### Description

Reading to the children while they are on the mats, in order to prepare them for their break time, will help them fall asleep.

### Materials

- Daycare spaces
- mats
- tale template

- 1 Invite the children to lie down on the mats to close their eyes and listen to the reading of the story, use a soft voice, pausing for greater understanding.
- 2 Be aware of all children while they sleep, that all are in proper positions.
- It is suggested for those children who find it difficult to fall asleep, teach them that they should be quiet and respect that the rest of the group is sleeping.

























Story time

Snack time







## We knead plasticine and play with figures



### Description

Plasticine and plastidedos is a material that children like to interact with, with the development of this activity we will enhance fine motor skills in children as well as discover figures and mold

## **Materials**

- Plasticine or colored plastidedos
- Child-size tables
- Figure molds



Sensorial



Agua y



- ¶ Share with the children the plasticines, plastidedos and figures and motivate them to make various figures
- 2 Guide them so that they can create their own figures by molding and kneading













Objetivos

- Use your senses with different textures
- Use your five senses to discover, know and learn













Reunión





Juego al



Story time

de la tarde

Snack time







## Sand molds



### Description

Both water and sand are elements that stimulate the senses, promote arowth and development and help children's motor coordination

### Materials

- Space of water and sand in the daycare
- Pallas
- Plastic buckets
- Figures



Sensorial



Agua y arena



#### Process

- We invite the children to the water and sand area of the daycare, we show them each of the materials that we will find in this area.
- 2 We teach them the rules within this space, avoid putting our hands to our eyes when we work with sand
- Provide them with the figures so that they create different shapes and figures of animals.
- Interact with them asking them, what can we create using sand? How do they feel its texture?











#### Objetivos

- Experiment with various materials
- Starts and ends activities by himself.











































Story time

de la tarde

Snack time



## Hello Hello how are you?



### Description

With the development of this activity we are going to dramatize characters. either clowns or painted faces, we will learn the names of the children by greeting them individually

### Materials

- Audioplayer
- Clown suits and face painting
- Spacious





Agua y





- Organize the children in a large space and talk with them about their names
- 2 Play the song and invite them to pronounce and say their names while we dance and enjoy clowns and face painting













Objetivos

- Points to and recognizes a piece of technological equipment, dramatizes and gestures
- Identifies the characteristics of the television and radio and their uses

































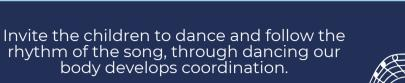


Story time



body develops coordination.

Snack time



## ¡Snack time!



## Song













**Description** 

It is time for the routine to share snack foods, with this we will be guaranteeing children the best care, attending to their nutritional needs, teaching them about healthy and healthy foods and sharing habits at the table.

### Materials

- Collective snacks
- Foods

- 1 Organize the children and guide them about eating habits about the importance of staying well fed and sharing.
- 2 Teach them to eat healthy and healthy eating habits.















Juego al aire libre



Música v





Story time



Snack time



Despedida



## Farewell song, we dramatize and gestualize















Description

Dramatized music is a way to develop bodily skills and allows us a unique relaxation, in this moment of closure and farewell we are going to rely on this song to close today's day with joy and happiness.

### Materials

- Large space
- Audio and video player
- We can use some puppets to dramatize the song

#### **Process**

- Teach the children to sit in a circle and play
- 2 Play the farewell song, recount the day and invite them to a meeting tomorrow, use puppets to dramatize the song.



#### Objetivos

• Child shows control, strength, and coordination of his large body muscles









Story time

## Tuesday



Morning meeting



Morning small group



Matemáticas



Arte y escritura

Agua y arena







Music and movement



Outdoor play



Lunch

Biblioteca



Small group afternoon



Agua y arena



De grupos



Snack time



Farewell

























Juego al aire libre

Story time





Snack time





## Morning meeting



## Description

To receive and welcome the children and their families, while we wait for all the children to integrate.

### Materials

Welcome greeting to the children, we remember that it is Tuesday, we give thanks for life, we perform dynamics and songs, motivate them to share toys and foster relationships with other children to make their return to daycare enjoyable.

#### **Process**

¶ During this time of the day, it is suggested that activities be made available to the children when they arrive and while breakfast begins.



Carros de juguete



**Dominos** 



Juegos de dados









Reunión matutino





Story time

Snack time







## **Sort Colors**



### Description

Activities such as classifying, ordering and making series, expand their logical reasoning, motivate children to classify pom poms by colors

### Materials

- Small plastic cups of different colors
- Cardboard or plastic
- Cotton pompoms of different colors or games to assemble colors.



Matemáticas



Arte v



Agua y

- Take the kids to the playground, preferably outdoors.
- 2 Putting pom-poms in a box, next to them several cups of different colors, teach and motivate children to classify colors
- 3 At the end of the activity, make a circle asking the children what colors of pom-poms they saw, it is an opportunity to review the names of the colors.















- Learn to use a variety of strategies to solve problems
- Learn to use a variety of strategies to solve problems











Reunión



matutino

Música v



aire libre

Story time

Snack time







## Free painting workshop



### Description

Activities with painting allow them to develop their creativity and imagination through color.

## **Materials**

- Apron
- Brushes
- Rollers
- Brooches
- Bond paper
- Paints of different colors
- Scotch tape





Arte v escritura



Agua y



- Stick bond paper on the floor
- 2 Put the apron on the children to avoid staining their clothes, provide paints, rollers and brushes so that they can express themselves freely through color.
- At the end of the activity, ask each child what they drew, encouraging them to verbally express their work of art.











#### Objetivos

- Shows interest, interacts and develops personal relationships with other children
- Share spaces, games, toys and materials

















matutino



aire libre





Story time





Snack time







## Tile Tower



### Description

Building games develop hand-eye coordination.

## **Materials**

- Wooden blocks
- Ample and comfortable space





Arte v



Aqua y arena

#### **Process**

- Take the children to a large and comfortable space.
- 2 Sit next to them encouraging them to form a tower of blocks.
- 3 Organize the children into groups so that they form large towers, this will encourage teamwork and integration.











#### Objetivos

- Shows interest, interacts and develops personal relationships with other children
- Manipulate objects and discover different possibilities













Reunión



Snack time



## Round



## Song











## Description

Invite the children to dance and follow the rhythm of the song, through dancing our body develops coordination.

### Materials

- Ample space in the davcare
- Audio and video player.

- Arrange the children in a large space.
- 2 Place the suggested video, accompany the children in the dance



- Learn about the characteristics of objects, their properties and uses through the senses and active exploration
- Recognize some technological artifacts.



































aire libre

Story time

Snack time



## Basketing balloons



## Description

Outdoor activities cheer them up and

### Materials

- Outdoor space
- Long round balloons
- Baskets or boxes



- Locate an outdoor space, blow up long, round balloons.
- Place plastic baskets or boxes, encourage children to use the long pump as a bat, pushing the round balloon into the basket or box.











Objetivos

- Participate in simple cooperative games with other children
- Develop friendships and play games















Reunión



Música v



Juego al aire libre

Almuerzo

Story time





## ¡Lunch time!



Hand washing song













Hygiene time is very important for children. With the development of this activity we will be motivating the children to wash their hands and go to the table well cleaned.



## **Description**

Lunchtime with the children is a space where good nutrition and eating habits are promoted.

-----

### Materials

Ample space for lunch and food.

- 1 Organize the children for lunchtime, remember the rules and habits to keep in mind.
- 2 Remind children of the importance of good nutrition.
- 3 Share with the children and help make meal times fun and entertaining





















Despedida



Juego al aire libre

Story time



Snack time



## Charlie and his first day at daycare



#### Reading











Nap time in children allows them to be calmer and helps them better assimilate what they learned during the day. It is a relaxation space for children, it helps reduce hyperactivity, anxiety and the desire to continue playing.

## **Description**

Reading to the children while they are on the mats, in order to prepare them for their break time, will help them fall asleep.

.....

### **Materials**

- Daycare spaces
- mats
- tale template

- 1 Invite the children to lie down on the mats to close their eyes and listen to the reading of the story, use a soft voice, pausing for greater understanding.
- 2 Be aware of all children while they sleep, that all are in proper positions.
- It is suggested for those children who find it difficult to **3** fall asleep, teach them that they should be quiet and respect that the rest of the group is sleeping.















de la tarde

Snack time







Juego al aire libre

Description

Story time

The riddles motivate children to stimulate concentration, intelligence and expand their vocabulary.

### Materials

- Template
- yellow chalk
- Water



Biblioteca



Agua y





- Read the riddle to the children, encouraging them to quess.
- Moisten a piece of chalk and pass it over the sun, let it dry.
- 3 At the end of the activity, socialize with the children about some characteristics that the sun has, regarding its color, the heat and energy that it provides us.





#### Objetivos

• The child attends to, understands and responds to the communication and language of others.























Reunión



Juego al





Story time

de la tarde



Snack time







## Discovery



### Description

Ask the children to observe what is inside the tray, ask what it is and what they think the trays have, motivate them to manipulate.

## **Materials**

- Plastic tray
- Sugar
- Vegetable dyes
- Plastic spoons



Biblioteca



Agua y arena



#### **Process**

- Organize the children into small groups, in a large room.
- 2 Give each group the tray and the plastic spoons, motivating them to pass the sugar from one spoon to another.
- 3 At the end of the activity, ask the children what flavor this mixture has.











Objetivos

• Learn about the characteristics of objects, their properties and uses through the senses and active exploration.



























Juego al aire libre



Story time

de la tarde



Snack time





## Shapes



## Description

Ask the children what they use the keys for, if they are big or small and what colors they see.

### Materials

- Templates printed on cardstock
- Scissors
- Paperboard
- Glue



Agua y



Exploracion De grupos Pequeños

#### **Process**

- Arrange the children at the table and in small groups.
- 2 Hand out the keys, motivating them to place the color key that has the same shape on the black key.
- 3 At the end of the activity, ask the children the colors of the keys.





#### **Template**











Objetivos

• Learn to use a variety of strategies to solve problems



























Juego al aire libre

Story time



Snack time

## ¡Snack time!

Invite the children to dance and follow the rhythm of the song, through dancing our body develops coordination.





## Song













## **Description**

It is time for the routine to share snack foods, with this we will be guaranteeing children the best care, attending to their nutritional needs, teaching them about healthy and healthy foods and sharing habits at the table.

### Materials

- Collective snacks
- Foods

- 1 Organize the children and guide them about eating habits about the importance of staying well fed and sharing.
- 2 Teach them to eat healthy and healthy eating habits.









Música v













Juego al aire libre

Story time

Snack time

Despedida



# Farewell round



# Song











# Description

Invite the children to dance and follow the rhythm of the song, through dancing our body develops coordination.

# **Materials**

- Ample space in the daycare
- audio and video player

### **Process**

- Arrange the children in a large space.
- 2 Motivate the children to dance the following song performing the indicated movements



- Participate in simple cooperative games with other children
- Shows interest in interacting with other children









# Wednesday



Morning meeting



Morning small group



Arte y escritura



Agua y arena



Juegos de representacion



Story time



Lunch



Outdoor play



Music and movement



Small group afternoon



Ciencia y descubrimiento



Montessori



Matemáticas



Snack time



Farewell

























Juego al aire libre

Story time

Snack time





# Morning meeting



# Description

To receive and welcome the children and their families, while we wait for all the children to integra<u>te.</u>

## Materials

Welcome greeting to the children, we remember that it is Tuesday, we give thanks for life, we perform dynamics and songs, motivate them to share toys and foster relationships with other children to make their return to daycare enjoyable.

### **Process**

¶ During this time of the day, it is suggested that activities be made available to the children when they arrive and while breakfast begins.



Juegos de memoria



Juguetes del Daycare



**Dominos** 































Story time

Snack time





# Holes



## Description

The development of fine motor skills occurs thanks to sensory activities, working with different materials and textures allow the child to handle their hands easilv.

## Materials

- Ample space in the davcare
- Plastic containers
- Skinny
- Scissors
- Table or other place
- Wooden stick









Aqua y

### **Process**

- Previously, the provider will cut the straws into short pieces and put them in a container.
- 2 Arrange the children at a table or other place, hand out the playdough for them to spread.
- 3 Once they have spread it, use the wooden stick to draw the letter "A" on it.
- Allow them to insert the straws on the plasticine following the silhouette of the letter.













#### Objetivos

• He positively values his creations and those of his classmates, commenting on the production process.















Reunión Grupo

Grupo pequeño

upo pequeño Músic matutino movimie







Story time



Snack time



Despedida



# Yellow objects



## Description

Puzzles are educational games that develop concentration while working as a team.

### Materials

- Ample and comfortable space
- Plastic containers
- Cardboard templates
- Scissors







Juegos de representacion



Agua y arena

### **Process**

- Previously, the provider will cut the puzzle pieces and put them in a container.
- 2 Organize the children in a comfortable and spacious place.
- 3 Put the container with the pieces in the middle of them and allow them to take them, together they will put together the puzzles, while they do so they can ask questions, What color are the images? What images can we see?





### **Template**









Relación con

- Participa en juegos y actividades con otros niños
- Respeta reglas de juego

















Story time







Grupo pequeño matutino

aire libre



Snack time



# Funnels and sand



## Description

Before starting the activity ask questions, What is the texture of the sand? What is a funnel? How can the jars be filled? Encourage the children to find the answers through experience.

## Materials

- Plastic containers
- Funnels
- Spoons
- Jars or bottles
- Table or other suitable place









Aqua y arena

- ¶ Seat the children at the table.
- 2 Deliver the sand kit.
- Place two jars or bottles in front of him.
- Show them how to introduce the sand using the funnel, let them try.

















- Usa sus sentidos con diferentes texturas.
- Descubre objetos y juquetes de insertar, armar y explorar.



















Story time









Música v movimiento

Juego al aire libre

Snack time

# Yellow color song



# Song













# Description

Invite the children to dance and follow the rhythm of the song, through dancing our body develops coordination.

## Materials

- Ample space in the daycare
- Audio and video player.

### **Process**

- Arrange the children in a large space.
- 2 Place the suggested video, accompany the children in the dance



- Learn about the characteristics of objects, their properties and uses through the senses and active exploration
- Recognize some technological artifacts.















Story time







aire libre

Snack time



# Recyclable pyramid



# Description

Contact with nature stimulates the senses. feeling the air in our body relaxes us and motivates us to learn.

## Materials

- Outdoor space
- Recycled small boxes
- Balls

### **Process**

- Locate an outdoor space and form a pyramid on the floor with the recycled boxes.
- 2 Arrange the children in a line at a suitable distance from the pyramid, hand over the ball and allow them to throw it and try to knock down all the boxes in the pyramid.









Objetivos



• Juega junto a los compañeros del daycare en espacios abiertos manifestándoles que le importan y se preocupa















Música v







Story time







# ¡Lunch time!



Hand washing song











Hygiene time is very important for children. With the development of this activity we will be motivating the children to wash their hands and go to the table well cleaned.



## **Description**

Lunchtime with the children is a space where good nutrition and eating habits are promoted.

-----

## Materials

Ample space for lunch and food.

- 1 Organize the children for lunchtime, remember the rules and habits to keep in mind.
- 2 Remind children of the importance of good nutrition.
- 3 Share with the children and help make meal times fun and entertaining























Música v

Juego al aire libre

Story time

Nap time in children allows them to be calmer and

helps them better assimilate what they learned

Snack time

# Pompi goes to daycare



### Reading



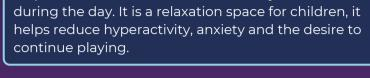












#### Materials **Description**

Reading to the children • Daycare spaces mats while they are on the • tale template mats, in order to prepare

### Process

asleep.

them for their break time, will help them fall

- 1 Invite the children to lie down on the mats to close their eyes and listen to the reading of the story, use a soft voice, pausing for greater understanding.
- 2 Be aware of all children while they sleep, that all are in proper positions.
- It is suggested for those children who find it difficult to fall asleep, teach them that they should be quiet and respect that the rest of the group is sleeping.

















Reunión









Story time

de la tarde




Snack time







# Cardboard **Tubes**



# Description

The use of recyclable material invites children to create an environmental awareness, which influences the care given to nature.

## Materials

- Cardboard tubes
- Yellow paint
- Hair ties
- Brush









### **Process**

- Previously, the supplier will paint the cardboard tubes vellow.
- 2 Give each child a cardboard tube.
- 3 Put hair ties in a container, let him take them, open them and try to put them around the tube.















- Participa en actividades que promuevan una actitud conservacionista de los recursos naturales.
- Incorpora en sus actividades el uso de material reciclado, revistas, periodico, cartón, plástico, etc.































Juego al aire libre

Story time

de la tarde



Snack time





# **Delicious Lion**



## Description

With the preparation of recipes, children develop a sense of independence, manipulating food allows them to create and imagine.

## Materials

- Spacious and clean space
- Apron
- Plates
- Tangerines
- Pancakes
- Blueberries
- Strawberries
- Chocolate







Montessori



- Prepare the pancakes in advance and cut the fruits.
- 2 Organize the children in a large and clean place, place the apron.
- **3** First, the pancake is placed on the plate, around which the tangerines are placed, the blueberries will be the eyes and the strawberries the nose.
- Finally, the provider will use the chocolate to draw the mouth and the mustache.











Objetivos

- Identifica entre dos objetos el que se le pide
- Experimenta con diversos materiales.





















Story time



de la tarde



Snack time









# Sequences



### **Template**









# Description

Following patterns of colors or figures, activate visual concentration, observe and memorize favor mathematical thinking.

# **Materials**

- Plastic container
- colored pom poms
- Cardboard template
- Scissors
- Table









Matemáticas

### Process

- Cut out the worms.
- 2 Place colored pom-poms in a plastic container.
- Give each child a worm, animal it to place on the pomposms following the color pattern.







- Utiliza el razonamiento y planea resolver los problemas basándose en su experiencia
- Razona y se detiene para resolver problemas

























Música v

Juego al aire libre

Story time

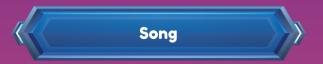
Snack time

# ¡Snack time!

Invite the children to dance and follow the rhythm of the song, through dancing our body develops coordination.

















**Description** 

It is time for the routine to share snack foods, with this we will be guaranteeing children the best care, attending to their nutritional needs, teaching them about healthy and healthy foods and sharing habits at the table.

## Materials

- Collective snacks
- Foods

- 1 Organize the children and guide them about eating habits about the importance of staying well fed and sharing.
- 2 Teach them to eat healthy and healthy eating habits.



























Juego al aire libre

Story time

Snack time

Despedida



# My name is



# Description

The adaptation process is usually intense, group activities allow children to relate easily and adapt quickly.

## Materials

• Ample space in the davcare

- Arrange the children sitting on the floor in a circle.
- The provider will start the activity saying their name, then each child will do it, as they progress in the activity they must mention the names of the other classmates, those they remember the most.













- Combina objetos y materiales para realizar actividades nuevas e inesperadas
- Se apoya en otros niños y en adultos conocidos cuando realiza diversas actividades.















# Thursday



Morning meeting



Morning small group

Arte y escritura



Ciencia y descubrimiento



Exploracion De grupos Pequeños



Lunch





Outdoor play



Music and movement



Story time

Small group afternoon



Arte y escritura



Matemáticas



**Biblioteca** 



Snack time



Farewell

















Story time





Snack time



# Morning meeting



# Description

To receive and welcome the children and their families, while we wait for all the children to integra<u>te.</u>

## Materials

Welcome greeting to the children, we remember that it is Tuesday, we give thanks for life, we perform dynamics and songs, motivate them to share toys and foster relationships with other children to make their return to daycare enjoyable.

### **Process**

¶ During this time of the day, it is suggested that activities be made available to the children when they arrive and while breakfast begins.



Carros de juguete



Juguetes del Daycare



Juegos de dados









Grupo pequeño

Rainbow magic











Edad 3 años



matutino

Juego al aire libre

Story time

Snack time



Davcare

davcare

Markers

Materials

• Ample space in the

• Large spaces in the

• Rainbow Template









Arte v



This activity is focused on discovering the reactions between various elements in order to promote scientific thinking and exploration with simple elements.

#### Hermetic bag Glass container Water

- Previously, place the template inside the hermetic bag and immediately trace the rainbow with the black marker.
- 2 Give the children the rainbow bags, and invite them to take the bags to a container of water.
- Observe the experiment with the children and ask them what happens when we insert the bag into the water. Enjoy the experiment and exchange experiences with friends.











- Utiliza material como papel, pintura, elementos del entorno para construir e inventar cosas nuevas.
- Valora positivamente sus creaciones y las de los compañeros, comentando el proceso de realización.















Grupo pequeño

matutino





Story time

Snack time



Despedida





# Literary groups



# Description

Tongue twisters are word games that combine sets of words and sounds that are very similar and difficult to pronounce. Promotes creative thinking of new words and more fluid language.

## Materials

- Ample spaces in the Davcare
- Tonque twister template
- Chicken mask template
- Pita or string
- Yellow tissue paper
- Glue







De grupos



Arte v

### **Process**

- Organize the children in a circle in a large area of the Daycare and talk with the children about the hen, its shape, its size and its habitat.
- 2 Tear the yellow tissue paper and decorate it on the chicken mask template.
- Invite them to interpret the tongue twister of the yellow hen using the creative mask.



### **Template**









- Reconoce espacios físicos y los recorre con gran facilidad
- Participa en juegos sociales y de simulación compartiendo procesos de arte, dibujo u otras creaciones

















Reunión

Grupo pequeño

**Hidden Letters** 













Materials

Davcare

White color

Brush

Water

• Ample spaces in the

Watercolor painting

White cardboard



matutino

aire libre

Juego al

Story time



Snack time Despedida







Arte v escritura



This activity consists of promoting writing through sensory experiences that achieve creativity and imagination. strengthening hand-eye coordination.

- Previously mark the white cardboard with the color white, with the uppercase and lowercase letters (Aa) in disorder.
- **2** Give the cardboard, the brush and the watercolors to the children and motivate them to paint the cardboard in different colors, looking for the hidden letters.
- Make an exhibition of all the creative works of the children in the Daycare.

















Objetivos

- Utiliza material como papel, pintura, elementos del entorno para construir e inventar cosas nuevas
- Valora positivamente sus creaciones y las de los compañeros, comentando el proceso de realización



















Story time





Snack time



# **Eelcome to** daycare



# Song











# Description

Invite the children to dance and follow the rhythm of the song, through dancing our body develops coordination.

## Materials

- Ample space in the daycare
- Audio and video player.

### **Process**

- Arrange the children in a large space.
- 2 Place the suggested video, accompany the children in the dance



- Learn about the characteristics of objects, their properties and uses through the senses and active exploration
- Recognize some technological artifacts.



















Juego al aire libre



Story time





Snack time





# Art with flowers



## Description

This activity allows the development of socioemotional skills with their environment. It enriches sensory experiences through play and the exploration of different textures.

### Materials

- Daycare outdoor spaces
- An eighth of white cardboard
- Painting in various colors
- Flowers

- Talk with the children about the benefits that flowers provide us and invite them to explore their shapes. sizes, texture. Discover the variety of flowers in the Daycare garden.
- 2 Organize the children in the garden and motivate them to look for different types of flowers that are found in the outdoor space













Objetivos

- Utiliza material como papel, pintura, elementos del entorno para construir e inventar cosas nuevas.
- Inventa estrategias de actividades en colectivo e individuales































Juego al aire libre

Almuerzo

Story time

# ¡Lunch time!

Hygiene time is very important for children. With the development of this activity we will be motivating the children to wash their hands and go to the table well cleaned.



## **Description**

Lunchtime with the children is a space where good nutrition and eating habits are promoted.

-----

# Materials

Ample space for lunch and food.



Hand washing song











**Process** 

- 1 Organize the children for lunchtime, remember the rules and habits to keep in mind.
- 2 Remind children of the importance of good nutrition.
- 3 Share with the children and help make meal times fun and entertaining























Juego al

Story time



Snack time

# A magical essence for back to school



### Reading











Nap time in children allows them to be calmer and helps them better assimilate what they learned during the day. It is a relaxation space for children, it helps reduce hyperactivity, anxiety and the desire to continue playing.



## **Description**

Reading to the children while they are on the mats, in order to prepare them for their break time, will help them fall asleep.

## **Materials**

- Daycare spaces
- mats
- tale template

- Invite the children to lie down on the mats to close their eyes and listen to the reading of the story, use a soft voice, pausing for greater understanding.
- 2 Be aware of all children while they sleep, that all are in proper positions.
- It is suggested for those children who find it difficult to fall asleep, teach them that they should be quiet and respect that the rest of the group is sleeping.



























Juego al aire libre

Story time

de la tarde



Snack time



# Shaping the letter Aa



### **Template**











# Description

In this activity the child manages to strengthen memory with letter A, promotes concentration in eye-hand coordination activities.

## Materials

- Outdoor spaces in Daycare
- Paperboard
- Template Letter A
- Scotch tape
- Markers











- Previously paste the template on the cardboard and apply adhesive tape completely.
- Give the cardboard to the children and motivate them to mold with the plasticine in the shape of a worm and paste it on the letter.
- with the marker, fill in all the letters Aa that you find.



- Usa sus sentidos con diferentes texturas.
- Descubre objetos y juquetes de insertar, armar y explorar.

































Juego al aire libre

Story time

de la tarde

Snack time

Davcare

from 1 to 5 Scissors

Headband

Materials

Colorful balloons

• Black cardboard

• Template numbers

• Ample spaces in the







Arte v



Matemáticas





# **Exploring Numbers**



# Description

In this activity the child strengthens the numbers from 1 to 5 through visual recognition and promotes body skills.

- ¶ Organize the children in a large space in the Daycare, locating two groups separately
- Place the circle of balloons in the middle of the groups of children, motivate them to explode the numbers indicated by the provider.
- Alave fun learning the numbers













- Participa en juegos y actividades con otros niños
- Realiza sus actividades con otros niños, cooperan, comparten ideas, materiales, alimentos y espacios

























Edad 2 a 3



Juego al aire libre

Story time de la tarde

Snack time





# I am Guessing



# Description

Riddles are fun word games for the development of creativity and imagination in children and the strengthening of language in the early years.

## Materials

- Ample space in the Davcare
- Riddle template



Arte v





**Biblioteca** 



- Talk to the children about the riddles
- 2 Play a word game to discover the character of the riddle







### Reading









- Se comunica de forma creativa, algunas veces inventando palabras o acontecimientos
- Expresa creativamente pensamientos, sentimientos e ideas

































Juego al aire libre

Story time

Snack time

# ¡Snack time!

















Invite the children to dance and follow the rhythm of the song, through dancing our body develops coordination.



# **Description**

It is time for the routine to share snack foods, with this we will be guaranteeing children the best care, attending to their nutritional needs, teaching them about healthy and healthy foods and sharing habits at the table.

## Materials

- Collective snacks
- Foods

- 1 Organize the children and guide them about eating habits about the importance of staying well fed and sharing.
- 2 Teach them to eat healthy and healthy eating habits.



















Despedida



aire libre

Juego al



Story time

Snack time

# My emotions



# Description

This activity is focused on the different emotions that occur in children and how to manage them within daycare.

## Materials

- Ample space in the Daycare
- Boy or girl template
- Crayons
- Water
- Plastic containers
- Brush
- Scissors

### Process

- Talk with the children about the different emotions and in what situations they arise, and how we can solve them.
- Previously make a cut on the face of the image in the form of a square. Deliver the template and in a plastic container, break the crayons into small pieces and dissolve with a little water.
- Invite the children to creatively paint and decorate the image, and end with a presentation about the feelings or emotions it presents.



### **Template**











- Utiliza palabras para expresar sentimientos v emociones.
- Distingue los estados de ánimo, emociones y sentimientos en sí mismo, y en los demás; en situaciones vivenciadas, imágenes y narraciones.















# Friday



Morning meeting



Morning small group

Juegos de representacion



Cocina divertida



Montessori



Story time



Lunch



Outdoor play



Music and movement



Sensorial



Arte y escritura



Snack time



Farewell









Small group afternoon



Bloques y













Story time





Snack time





# Morning meeting



# Description

To receive and welcome the children and their families, while we wait for all the children to integra<u>te.</u>

## Materials

Welcome greeting to the children, we remember that it is Tuesday, we give thanks for life, we perform dynamics and songs, motivate them to share toys and foster relationships with other children to make their return to daycare enjoyable.

### **Process**

¶ During this time of the day, it is suggested that activities be made available to the children when they arrive and while breakfast begins.







Juguetes del Daycare



Juegos de bolos









Reunión

Grupo pequeño

Música v matutino







Story time





Snack time





# Yummy bears



## Description

By cooking we can practice new words while describing the appearance, texture and taste of food, which allows new sensory experiences and ways of learning.

## Materials

- Bananas
- Blueberries
- Halved bread
- Nutella
- Plastic spoons
- Plates











- Invite the children to become a mini chef and prepare a delicious recipe.
- Show them the materials to use and describe them.
- 2 Put aprons on everyone and, if possible, chef's hats.
- Give each one a slice of bread and guide them to place nutella, provide them with the banana slices and create the bears.











- Muestra deleite por algo nuevo al que se incorpora y participa.
- Imita acciones nuevas de acuerdo al espacio donde se encuentra.

























Snack time









aire libre

Story time



# Rainbow of colors



# Description

Montessori activities allow children to be the creators of their own learning through prepared environments, with the development of this activity children will classify by color and will allow us to have a diagnosis of what children know

## Materials

- Template
- Pompons
- Child-size table







Montessori



### **Process**

- ¶ Share the template with the children and ask the 3-year-olds what colors does the rainbow have?
- 2 Then provide them with the pompoms and let them play freely placing each pompom in the color indicated according to the template.







### **Template**











Objetivos

- Diferencia en imágenes algunos de estos términos: persona, elemento, animal y planta.
- Inicia y termina las actividades por sí mismo.















Reunión



matutino









Story time







Snack time



# **Welcome Wreath**



# Description

The activities of representation, leave in the children significant experiences, with this activity the children will develop their fine motor skills.

## Materials

- Template printed on cardboard
- Ample and comfortable space
- Frost or glitter of different colors.
- Glue
- Scissors
- Audio and video player









### **Process**

- Organize the children in an outdoor space.
- **9** Give each child their cut-out crown.
- Motivate the children to decorate their crown, let dry, assemble.
- At the end of the activity, place the crown for the children to sing with the children







### **Template**











- Participa en juegos cooperativos sencillos con otros niños
- Desarrolla amistades y participa en juegos































Música v movimiento

Juego al aire libre

Story time





Snack time





# If you really want to applaud



# Song













# Description

Invite the children to dance and follow the rhythm of the song, through dancing our body develops coordination.

## Materials

- Ample space in the daycare
- Audio and video player.

### **Process**

- Arrange the children in a large space.
- 2 Place the suggested video, accompany the children in the dance



- Learn about the characteristics of objects, their properties and uses through the senses and active exploration
- Recognize some technological artifacts.

















Story time









Snack time



# In the wild



## Description

Balance is part of gross motor skills, the coordination of our entire body works in harmony, resulting in good physical development

## Materials

- Outdoor space
- Smooth wooden table

- Locate an outdoor space, place a smooth wooden board on the ground.
- 2 Organize the children in a row, with their bare feet they must walk on the board maintaining their balance, if necessary take the child by the hands and accompany him during the tour.













Objetivos

- Explora, curiosea y aprende con hojas y elementos naturales
- Interactúa con el entorno natural















Música v







Story time

**Description** 

Lunchtime with the

good nutrition and eating habits are

promoted.

children is a space where

-----







#### ¡Lunch time!



Hand washing song











Hygiene time is very important for children. With the development of this activity we will be motivating the children to wash their hands and go to the table well cleaned.

#### Materials

Ample space for lunch and food.

#### **Process**

- 1 Organize the children for lunchtime, remember the rules and habits to keep in mind.
- 2 Remind children of the importance of good nutrition.
- 3 Share with the children and help make meal times fun and entertaining

































Story time

**Description** 

Reading to the children

mats, in order to prepare them for their break time, will help them fall

while they are on the







Snack time

#### Inseparable friends



#### Reading











Nap time in children allows them to be calmer and helps them better assimilate what they learned during the day. It is a relaxation space for children, it helps reduce hyperactivity, anxiety and the desire to continue playing.

#### Materials

- Daycare spaces
- mats
- tale template

#### Process

asleep.

- Invite the children to lie down on the mats to close their eyes and listen to the reading of the story, use a soft voice, pausing for greater understanding.
- 2 Be aware of all children while they sleep, that all are in proper positions.
- It is suggested for those children who find it difficult to fall asleep, teach them that they should be quiet and respect that the rest of the group is sleeping.

















Story time



de la tarde



Snack time







#### Rainbow Roller



#### Description

One of the essential games for learning is through the experimentation of textures that strengthen sensory experiences.

#### Materials

- Outdoor spaces in Daycare
- Rollers
- color painting
- Brown paper (craft)plastic bubble
- Headband







Arte v



#### **Process**

- ¶Previously roll the roller with the plastic bubble. Talk with the children about the rainbow mural.
- 2 Hand out the paint roller and invite them to explore the rainbow mural.













#### Objetivos

- Utiliza material como papel, pintura, elementos del entorno para construir e inventar cosas nuevas
- Valora positivamente sus creaciones y las de los compañeros, comentando el proceso de realización



















Juego al

Story time

de la tarde



Despedida





#### Discovering the image and the word













Description

This activity allows the development of cognitive skills and the discovery of new experiences to achieve an approach to writing

#### Materials

- Ample spaces in the Davcare
- Kitchen paper
- Water
- Colorant
- Containers
- White marker
- dripper







Arte v escritura



#### **Process**

- Previously draw the images that begin with the letter a and its respective word, using the white marker on the kitchen paper.
- 2 Place the children at the tables and place a little water with different colored food coloring in the containers.
- 3 Motivate the children to discover the image and the hidden word using the dropper with different colors



#### Objetivos

- Usa sus sentidos con diferentes texturas
- Descubre objetos y juquetes de insertar, armar y explorar





















Juego al

















Story time de la tarde



Snack time





#### Ecological ladybug



#### Description

This activity strengthens motor skills and develops creativity and imagination in carrying out the activity.

#### Materials

- EAmple spaces in the Davcare
- Paperboard
- soda caps
- Red and black paint
- Pencil (supplier)
- Plastic eves
- Marker





Arte v



Bloques v construcción



- Previously paint the ladybug on the large size cardboard, and glue the edge of the soda caps. Draw circles on top of the lids as indicated by the numbers from 1 to 5
- 2 Promote the game by finding the correct cap as indicated by the number















- Participa en actividades que promuevan una actitud conservacionista de los recursos naturales
- Incorpora en sus actividades el uso de material reciclado, revistas, periodico, cartón, plástico, etc.

























Música v

aire libre



Story time



body develops coordination.



Snack time



#### ¡Snack time!



#### Song













#### **Description**

It is time for the routine to share snack foods, with this we will be guaranteeing children the best care, attending to their nutritional needs, teaching them about healthy and healthy foods and sharing habits at the table.

#### Materials

- Collective snacks
- Foods

#### **Process**

- 1 Organize the children and guide them about eating habits about the importance of staying well fed and sharing.
- 2 Teach them to eat healthy and healthy eating habits.



















Snack time





aire libre



Story time





**Despedida** 



#### **Everything in its** place



#### Description

Before starting the activity tell the children the following sentence; "The time has come to say goodbye, the day is over, but before we leave, we are going to leave the daycare tidy".

#### Materials

• Space in the daycare

#### **Process**

■ Gather the children, encourage them to collect and organize the materials used during the day, mention the importance of keeping the daycare tidy and clean.















Objetivos

- Expresa una variedad de emociones por medio de expresiones faciales, sonidos, gestos o palabras
- Cuida los materiales del daycare









#### Capsula musical







#### Weekly

Regreso a clases



#### Monday

Si tu tienes muchas ganas de aplaudir



#### Tuesday

Redondito



#### Wednesday

Canción del color amarillo



#### **Thursday**

Bienvenidos al daycar



#### Friday

Si ud tiene muchas ganas de aplaudir







# Back to school

AB

AB

AB

ABO

100 X

ABO

100K

ABO

300K

ABO

100K

ABO

By: Bilingual Child Care Training

back to school lam very happy for back to school we will learn we will share we will enjoy and we will all have we will all have and we will play happy we will be

AB

AB

Pista de canción

AB(



ABO

Este material es creado para ti por tus amigos de Bilingual Child Care Training@ 300

AB

ABC



# **Before Lunch**

By: Bilingual Child Care Training

before i sit down i have to do something go to the bathroom with my provider I go with my little friends in line. It's lunch time I'm going to eat

There we wash ourselves with dedication Now we go together to the dining room. hands and fingers using the soap clean hands will remain

Pista de canción









#### Producciones Literarias





#### Monday



#### Tuesday



#### Wednesday





#### Thursday





#### Friday





### SCP **Poem:** back to

AB(

SOOK SOOK

ABC

ABC

ABC

By: Bilingual Child Care Training

ABC

ABO

SOOK SOOK

the best of himself, every year. the beginning of a great year, well another year we meet and from early we prepare the arrival of a great day with providers who give we will share together we start a school year Welcome all children we will meet friends how happy we are we are very happy to share with joy Oh what joy!

ABC

ABO

ABO

ABC

ABO

ABC

Este materiai es creado para ti por tus amigos de Bilingual Child Care Training@

AB

ABC



2222

ABC

2222

#### **The Color Yellow**

By: Bilingual Child Care Training

Once upon a time daycare providers wanted to teach children about this great color.

So they were invited to make themselves comfortable and discover elements of the color yellow:

The sun is yellowits rays give us heat

Chicks also have this great color. What color?

Bananas are yellow too, their sweetness sweetens us, we like them and enjoy them and to finish this story, I tell you that the pineapple is also yellow, it has a pretty crown and it pleases all the girls.







# Poem: The Daycare

ABC

ABO

ABO

ABO

By: Bilingual Child Care Training

ABC

love going back to daycare will have new friends I will miss my parents and I will learn a lot.

ABC

and we're going to have fun With friends and suppliers, games and homework l like sharing,

ABC

ABO

ABO



ABC

AB

ABO

Este materiai es creado para ti por tus amigos de Bilingual Child Care Training@

AB

ABC





#### Charlie and his first day at daycare

BY: Bilingual Child Care Training

There was a boy named Charlie who lived with his parents and grandparents, who at three years old had never attended daycare, but his parents decided to enroll him, so that he could share with other children. The expected moment arrived for Charlie, although he was a little scared because he was always close

to his mother, he entered excited seeing many children, he approached the toys, he began to share with his classmates, he even forgot to say goodbye to his mother. The providers took the children to see all the daycare spaces, it was so beautifully decorated, a place that inspired tranquility and joy in all the children, Charlie was happy, seeing the children smile and play made him happy. Attending the daycare was wonderful, the love, affection and dedication of the providers, so many children playing, they made this site a great place to learn and share, Charlie enjoyed this beautiful day, when the afternoon came, his mother went to look for him, Charlie told him how much fun he had, now he attends every day very happy.

Snip, snap, snout, this tale's told out, it's time to close your eyes and rest for a moment.





# Riddle

ودور

9

222 OZO

By: Bilingual Child Care Training

دودر

ABC

9

0

ABC

give everyone a lot of shine I go out every morning I'm round and yellow

O CCC

ABC

دودو

ABC

(Sun) quess what it's called

2000

ABC

9

CCCC

9

ABC

0


ABC

0

ABC

0

ABC



ودور

ABC

9

Este material es creado para ti por tus amigos de Bilingual Child Care Training ®

دددر

9

ABC

222

ABC

0

ARC

2222

ARC

2222 0

ARC

ABC

2222





# Couplet: Back to Daycare

ABC

ABC

ABC

ABO

By: Bilingual Child Care Training

ABC

ABC

happy to return to daycare summer will soon be gone The holidays are over I prepare to return.

It's a wonderful place where can i meet new friends and friends I will miss my parents.

ABC

ABO

ABO

ABC

ABO

ABC

together with my colleagues and my provider too. I will live every day fun adventures

Este materiai es creado para ti por tus amigos de Bilingual Child Care Training@

AB

ABC



SCCC

ABC

دددد



#### Pompi goes to daycare

BY: Bilingual Child Care Training

In a secluded place in the jungle, a small elephant named Pompi lives with his family. He recently turned three years old. His parents have thrown a big party to celebrate him. Pompi had too much fun and they gave him many gifts, including a beautiful bag, her aunt the elephant told her that she would use that gift when she started attending daycare, in it she could store everything she wanted to take

on her first day. Pompi was a little confused, deep down he was eager to meet new friends, but he was also sad, since he had never been separated from

his mother. The days went by, until it was

time to attend daycare for the first

time, so Pompi took his bag and inside it kept his favorite stuffed animal, his most beloved pajamas and a few goodies to share with his new friends.



While they were walking towards the daycare, Pompi's mother saw in his face that he felt a little sadness, with sweetness she began to talk to him about how great his first day would be and to encourage him even more she gave him a wonderful idea, with his trunk he could take some flowers and take him to his supplier, from that day on she would take care of him

with great care and love, just as

Pompi had to respect and obey her. With her long trunk, Pompi put together a small bouquet of flowers, which she carried very carefully. After walking for a long time, they finally reached the daycare.

Looking around, Pompi saw many

friends and also her provider, Mrs. Bear.

who had a flower apron and a huge bow on her head, animated Pompi walked towards

her and handed her the bouquet of flowers,

Mrs. Bear gave her a big hug and invited

him in





200

2000

6

300

# Riddl

ccc

9

OZO

222

ABC

By: Bilingual Child Care Training

AB(

and i have more than two sides I am a very perfect figure I have straight lines when you arm me

223

ABC

070

AB(

109ho 1

ABO

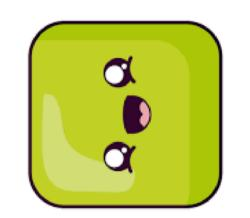
(The square)

2000 070

ABC

9

AB(



222

ABC

222

ABC

070

دودر

9

ABC

9

AB(

AB(



AB(

2222

BC

CCCC ROTE BOOK

ABC ABC ABC

ABC

ABC

222

# Riddle

222

By: Bilingual Child Care Training

ABC

CCC

ABC

and if you deflate me if you fill me with air I am lifeless l get round

ABC

دودر

ABC

109ho 1

ودور

ABC

دددر

ABC

ABC


(the balloon)

0

ABC

222

ABC



222

ABC

Este material es creado para ti por tus amigos de Bilingual Child Care Training ®

ودور

ABC

222

ABC

) )

المحدد

2222 0

ABC

NOTE BOOK

ABC



222

# Riddle

222

By: Bilingual Child Care Training

ABC

0

ABC

if you take care of me with water I'm always in the garden I'm only in spring l grow a lot

دددر

ABC

0

ABC

Who I am?

2000

ABC

دودو

ABC

(the flowers)

0000

ABC

0

ABC



دودر

ABC

0

ABC

Este material es creado para ti por tus amigos de Bilingual Child Care Training ®



222

ABC







0

ARC

2222 0

2222 0

223



# **Trabalenguas**

ABC

OTE SOOK

ABO

300 X

Por: Bilingual Child Care Training

Puso un huevo en la granjita Con la cola al revés La gallina amarillita **Puso tres** Puso dos

ABC

ABC

ABC

OTE OOK

ABO

300 X

Puso un huevo en la granjita Hasta que no pudo más La gallina amarillita Puso cuatro Puso cinco

ABC


ABO

ABO

3100 X

ABC

100K



AB(

ABC

Este materiai es creado para ti por tus amigos de Bilingual Child Care Training@

AB

ABO

ABC

2222

ABC

2222

#### A magical essence for back to school

By: Bilingual Child Care Training

This beautiful story takes place in a colorful little town, with green mountains, beaches, gardens with many beautiful flowers, giant houses and large families. Along with her family lived a girl named Lupita, she was a very judicious girl who loved reading many books on different topics, since she was always curious to learn more and more new things. It was vacation time and she enjoyed many magical moments with her family, one day the whole family went for a walk through the green mountains of the little town, they discovered a secret passage through the mountain and decided to take that shortcut. On their journey they encountered many fantastic and interesting animals. Lupita observed in the middle of the road a glass container that lit up many colors, She, very curious, quickly approached and discovered an essence with a fascinating smell and full of brightness. She put it very carefully in her backpack and she decided to wait until she got home to find out the secret. When she got home, she immediately called her best friend, Carla, to tell her a big secret. Together they thought of going up to the tree house to talk and investigate the shiny container. Lupita discovered a hidden message in the bottle that said; "You will always shine." The following week was the most anticipated day for all the children of the town, however, Lupita found some very sad friends on the way before arriving at Daycare, so she sprinkled a little of the magical essence and immediately the friends changed, their emotions from sadness to happiness. She understood that the magical essence helps people to shine in their day to day life. So everyone arrived happy again at Daycare.





## Poem: The Daycare

ABC

ABC

By: Bilingual Child Care Training

ABC

ABC

ABO

The wait is over Everything is set the daycare is open we are all happy.

ABC

cheerful and affectionate take care of us with love The provider is beautiful she is the best.

ABC

ABC

ABC

ABC

we treat each other with respect have fun with my friends playing with the wind whenever we play.

ABO

ABC

Este materiai es creado para ti por tus amigos de Bilingual Child Care Training@

AB

ABC



2222

ABC

دددد



#### Daniel and the magic words

By: Bilingual Child Care Training

Daniel is a very special boy because he loves to talk with people and transmits a lot of joy, every day he wakes up happy to discover wonderful things through his senses. He has very loving

parents who prepare his favorite breakfast every day, a delicious oatmeal waffle with vanilla ice cream and bits of fruit. One day Daniel was very excited for school and on the way he encountered a strange situation, he saw a girl in the distance who was sad and approached her to ask what was wrong. At that moment, Maria replied that she didn't have much strength to go to school because her four-legged best friend had

gone to heaven. He was his friend of fights, games and fun for many years and he didn't know what to do. Daniel kept thinking about this situation but he remembered a very valuable book that he remembers with great love, and he told him that it is good to say goodbye to the people or animals that we loved so much

through emotions, that remembering the best moments of life makes us

remember how wonderful they were in our lives and that they will always have a very special place in our hearts. Maria carefully

listened to Daniel's magical words and his heart remembered

again the great moments he lived with his great friend

Luca. She thanked him very much and they went to school

together.

Snip, snap, snout, this tale's told out, it's time to close your eyes and rest for a moment.

